

○ No Light -- Mic. On

Solid Red -- Charging


24.0

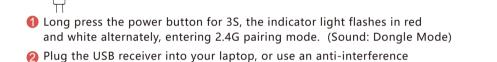
Tlashes Red and White -- 2.4G Pairing

■ Flashes Red and Blue -- Bluetooth Pairing

 $\ ^{st}$  Flashes White Light Every 10S -- 2.4G Connected

■ Flashes Blue Light Every 10S --Bluetooth Connected





3 After connected headset, the headset indicator flashes white light every 10S,

**CONNECTING 2.4G DEVICE: TYPE-C RECEIVER** 

Mobile | iPad | Laptop | Switch

**CONNECTING 2.4G DEVICE: USB RECEIVER** 

2.4G Type-C receiver must be plugged into the USB adaptor.

(8)

NON

Power

0 0

Headset Indicator

extension dock to connect laptop or other devices.

and the Type-C receiver lights solid blue.

(For The First Time Use)

Remove the Type-C receiver from the USB adaptor.

and the Type-C receiver lights solid blue.



 $oldsymbol{0}$  Long press the power button for 3S, the indicator light flashes in red

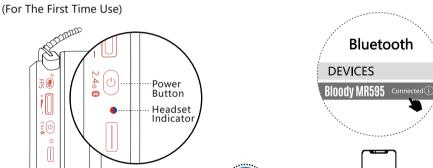
device such as a Mobile, iPad, Laptop, Switch, or other devices.

**CONNECTING BLUETOOTH DEVICE** 

and white alternately, entering 2.4G pairing mode. (Sound: Dongle Mode)

Remove the Type-C receiver from the USB adaptor, and plug it into a Type-C

3 After connected headset, the headset indicator flashes white light every 10S,



① Long press the power button for 3S, and the indicator light flashes in red or blue alternately, entering Bluetooth pairing mode. (Sound: Bluetooth Mode)

Office the state of the stat

TYPE-C / USB DEVICES WIRED CONNECTION

💋 Choose "**Bloody MR595**" from your Bluetooth device.

(Sound: Connected)

**Warm Tips:** 

Frequency: Impedance:

Type-C Connection

Laptop | PC | PS4 / PS5

USB-C to USB-A
Adaptor

Mobile | iPad | Laptop | Switch

The headset must be turned on while using a wired connection device.The headset can be used while charging with USB-C charging cable,

and you may choose mode between "2.4G / Bluetooth / Wired USB Mode".

CHARGING/LOW BATTERY INDICATOR

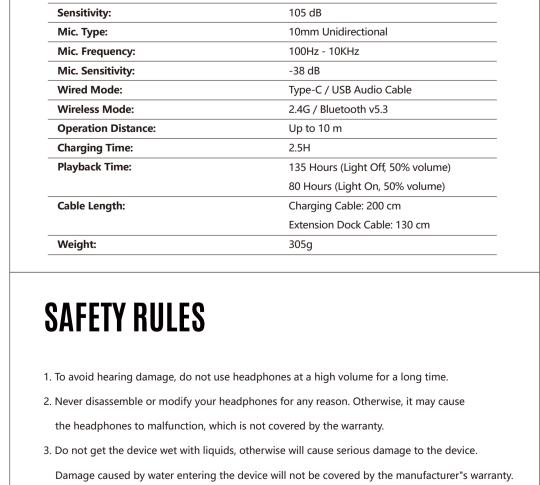
Solid Red Light: Charging
Solid Blue Light: Fully Charged

USB / Type-C
Type-C
Type-C
You may hear 'beep' sound while the headset battery is below 10%.

TECH SPEC
Speaker Unit: 50mm HybridCore Diaphragm

20 Hz - 20 KHz

32 ohm



4. Please do not place the product in an environment where the temperature is too low

(above 45°C or below -20°C).

5. Do not place your device"s light close to your eyes.

**WARNING STATEMENT** 

THE FOLLOWING ACTIONS MAY DAMAGE THE PRODUCT.

6. Not suitable for children under 3 years old.

7. Do not use the device during a thunderstorm.

To disassemble, bump, crush, or throw into the fire is forbidden for lithium batteries.
 Do not expose under the strong sunlight.

statement in the user manual.

Do not dispose of it as household garbage, because it may cause an explosion.

4. Do not continue to use if severe swelling occurs.

5. Please try to avoid charging in an environment below 0°C.

6. The user is not allowed to remove or replace the batteries unless specified

3. The discard of the battery should obey the local law, if possible please recycle it.

- bloody \* SAVAGE IMPACT



